

Video Wall 49VL5G

Incredible Immersion with Ultra-Narrow Bezel









ACHIEVING INCREDIBLE IMMERSION



Seamless Large Screens with Ultra-Narrow Bezel

The ultra-narrow bezel creates a visually stunning digital wall to effectively deliver dynamic content and immerse the viewers. The large screen it generates is enough to captivate the attention of passersby.



Image Gap Reduction

The VL5G series includes an image improvement algorithm that can reduce image gaps among tiled displays when playing back videos. Objects located on the bezel boundaries are adjusted for a seamless viewing experience.

* The "LG Conventional" refers to displays which do not include an image improvement algorithm.

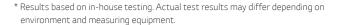
VIVID AND DYNAMIC PICTURE QUALITY



40°* High Viewing Angle

Higher Viewing Angle

Large screens are usually positioned higher than human-eye level, making uniform picture quality essential for video walls. The viewing angle of the VL5G series is high enough to display vivid colors throughout the screen with no distortion.






Wide Viewing Angle

It is well known that LG IPS panel technology enables better control of liquid crystals, which in turn allows the screen to be viewed from virtually any angle. Because of this, the VL5G series captures the attention of and captivates more viewers with lifelike colors, regardless of their viewing position.

USER CONVENIENCE



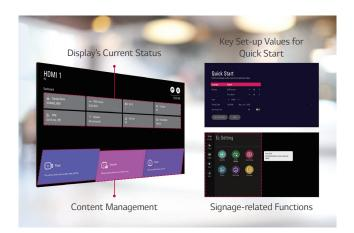
Easy Color Adjustment

Depending on the content, the color temperature of the display can be easily adjusted in increments of 100K using a remote control.



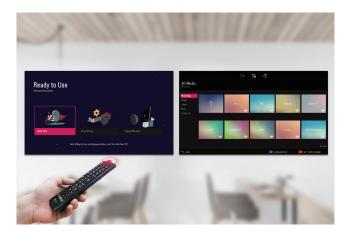
White Balance Adjustment

In conventional video walls, white balance was adjustable only in "full-white" mode, but the VL5G series allows you to modify each value of grey scale to achieve more detailed and precise white balance adjustment.



User-Friendly Menu Structure

The menu structure has been optimized for commercial use. It simplifies approach flows and groups similar functions together, adopting a more intuitive GUI for ease of use. This way, users can avoid having to do trial-and-error when exploring desired functions and managing displays.



Intuitive GUI

The GUI (Graphic User Interface) is carefully designed with a four-way navigation remote control that lets users easily switch to other settings. Also, it adopts a large font for better visibility, which is necessary when users want to control displays from relatively far distances.

PRODUCT INFORMATION



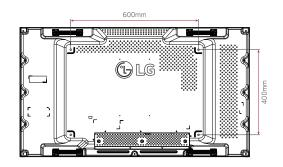
49VL5G

Screen Size	49"
Aspect Ratio	16:9
Native Resolution	FHD (1,920 × 1,080)
Brightness	500 nits
Contrast Ratio	1,000 : 1

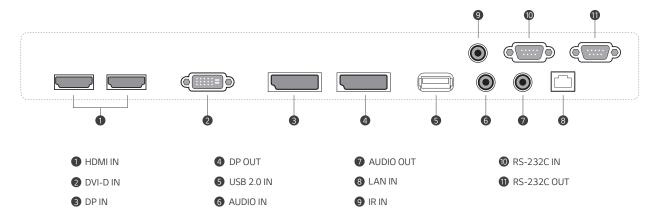
DIMENSIONS







CONNECTIVITY



ENERGY STAR

 $[\]hbox{* Dimensions \& Jack Panels may differ from the above image, so please contact LG sales team to verify before ordering.}\\$

SPECIFICATIONS

	MODEL	49VL5G
	Screen Size	49"
	Panel Technology	IPS
	Back Light Type	Direct
	Aspect Ratio	16:9
	Native Resolution	1,920 X 1,080 (FHD) 1,920 x 1,080 (FHD)
	Max Input Resolution	
	Refresh Rate	60Hz
	Brightness	500 nits
PANEL	Contrast Ratio	1,000:1
PAINEL	Dynamic CR	500,000:1
	Color gamut	NTSC 72%
	Viewing Angle (H x V)	178° X 178°
	Color Depth	10 bits, 1.07Billion colors
	Response Time (G to G)	8 ms
	Surface Treatment (Haze)	3%
	Lifetime (Typ.)	60,000 Hrs
	Operation (Hours/Day)	24/7
	Portrait / Landscape	Yes / Yes
	Built-in Speaker	No
	HDMI	Yes (2), HDCP1.4
	DP	Yes (1), HDCP1.3
	DVI-D	Yes (1), HDCP1.4
	Audio In	Yes
	RS-232C IN	Yes
CONNECTIVITY	RJ45 (LAN)	Yes
	IR IN	Yes
	USB 2.0 Type A	Yes
		Yes, Input: HDMI(HDCP X) / DVI(HDCP X) / DP(HDCP 0)
	DisplayPort Out	
	Audio Out	Yes
	RS-232C OUT	Yes
	Bezel Color	Black
	Bezel Width (T/R/L/B)	2.25 / 1.25 / 2.25 / 1.25 mm
	Weight	37.3 lbs / 16.9 kg
	Shipping Weight	64.6 lbs / 29.3 kg
	Dimensions (W x H x D)	42.4 x 23.9 x 3.5 in / 1077.6 x 607.8 x 89.7mm
	Shipping Dimensions (W x H x D)	47.8 x 30.6 x 10.4 in / 1214 x 778 x 263 mm
	Handle	Yes
	VESATM Standard Mount Interface	600 x 400
	Temperature Sensor	Yes
	Local Contents Scheduling	Yes Yes
	USB Plug & Play	Yes
	Fail over	Yes
	Booting Logo Image	Yes
	No Signal Image	Yes
MECHANICAL	RS-232C Sync	Yes
	Screen Rotation	Yes
	Tile Mode Setting	Yes (Max. 15x15)
	Setting Data Cloning	Yes
	SNMP	Yes
	ISM Method	Yes
	Auto Set ID	Yes
	Crestron Inside	Yes
	Smart Energy Saving	Yes
	PM mode	Yes
	Wake on LAN	Yes Yes
	HDMI-CEC	Yes
	SI Server Setting	Yes
	W/B Setting by Grey scale	Yes
	Scan Inversion	Yes
ENVIRONMENT & POWER	Operation Temperature	32°F to 104°F / 0°C to 40°C
	Operation Humidity	10 % to 80 %
	Power Supply	100-240 Vac, 50/60Hz
	Power Type	Built-In Power
	Power Consumption (Typ)	100W, 341 BTU/Hr
	Power Consumption (Max)	120W, 409 BTU/Hr
	Smart Enegy Saving	60W
	DPM	0.5W
	Power off	0.5W
LG SOFTWARE COMPATIBILITY		
	SuperSign CMS	Yes
	SuperSign Control / Control+	Yes / Yes
	SuperSign WB	Yes
	SuperSign Media Editor	Yes
	Signage 365 Care	Yes
WARRANTY & OTHER	Warranty	3 Year Limited
	FCC (Regulatory)	Class "A"
	CE (Regulatory)	Yes
	Energy Star (Environmental)	Energy Star 8.0
	ErP (Environmental)	Yes
	Basic Accessories	Remote Control (x2 batteries), Power Cord, RS-232C cable, DP cable, IR Receiver, Guide Bracket, Screws, Manual
	Optional Accessories	Landscape Wall Mount: WM-L640V / Portrait Wall Mount: WM-P640V







https://www.linkedin.com/company/lg-commercial-displays-usa thtps://www.youtube.com/lgcommercialdisplayusa



